

VEHICLE OVERVIEW

MARTIN JOSE DEL CASTILLO S.
MARCH 2, 2019



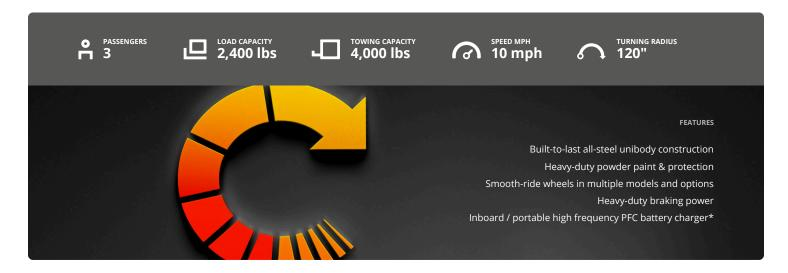
An efficient emergency vehicle that puts safety first.

Rescue people anywhere, quickly and safely. With its integrated nurse seat, hinged sides and first aid compartment, the MX-360 Ambulance makes a great turnkey solution. Its short turning radius and impressive maneuverability are ideal for confined settings. The long list of options include electric siren, red strobe light, second storage compartment, multi-level cot and IV pole. This zero-emission vehicle can also be equipped with top, windshield and roll-up sides for all-weather protection. Fully customizable and brandable.

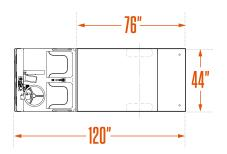


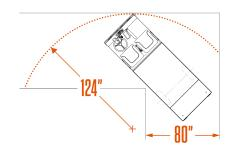
Utility Vehicles, Custom Vehicles

Other Models : Maintenance Truck, Refuse Hauler









Dimensions

Height	46"	1,168 mm
Length	n/a	n/a
Width	44"	1,118 mm
Wheel Base	60"	1,524 mm
Ground Clearance	n/a	n/a
DECK		
Height	27"	686 mm
Width	44"	1,118 mm
Length	76"	1,930 mm
UNIT WEIGHT		
With Batteries	1,400 lbs	635 kg
Without Batteries	n/a	n/a
BATTERIES		
Height	n/a	n/a
Length	n/a	n/a
Width	n/a	n/a
Weight - Min	n/a	n/a
VVCIBILE - IVIIII	11/4	,

Performances

VEHICLE

Passengers	3	
Load Capacity	2,400 lbs	1,089 kg
Tow Capacity	4,000 lbs	1,814 kg
Drawbar Pull - Normal	n/a	n/a
Drawbar Pull - Ultimate	n/a	n/a
Speed MPH	10 mph	16 km/h
Turning Radius	120"	3,048 mm

Vehicle shown may have optional accessories and is provided for illustrative purposes only.

Specifications and standard equipment are subject to change without notice.

Specifications

POWERTRAIN

FOWEKTIANIV		
Motor	10 hp	
Controller	Electronic speed controller	
Drive Axle	Helical gear differential	
Brakes	Rear hydraulic drum brakes, regenerative braking	
Wheels	n/a	
Transmission	Direct drive	
Suspension	Dual leaf springs on front and rear	
Starter	n/a	
Clutch	n/a	
Engine	n/a	
ENERGY		
Voltage	36 Volt	
Battery	Six 6V-225AH batteries	
Charger	25 amp, built-in, automatic	
Alternator	n/a	

Alternator n/a
Fuel n/a

CHASSIS

Color

Body 14-G diamond-plate steel body, tubular frame

n/a

Lights LED dual headlights & tail/brake lights

OPERATOR COMPARTMENT

Steering Automotive steering wheel
Seats Two bucket seats on slide adjusters
Indicators Battery status indicator
Safety Deadman seat switch, reverse alarm, Horn

Accessories Bolt-on front Bumperb

Standards

Conforms to requirements for type E, UL 583, ANSI B56.9





With unlimited configurations, we make customization quick, easy and affordable.

Batteries & Chargers				
360-028	36V / 12V converter for accessories. Equalize battery cells (included with AC package when applicable)			
Cabs & Top Covers				
360-047L	Full length top, ABS plastic			
360-047R	Roll-up sides and rear, clear mika (requires options 042R, 046 and 047)			
Driver Area Options				
360-020	Digital battery gauge with hour meter (included with AC package when applicable)			
Equipments				
360-092CS	STRYKER MX-PRO R3-18 MULTILEVEL COT & FASTENER (includes installation)			
Safety Features				
360-092P	IV pole solution holder			
360-026	Pole mounted strobe light			
Suspensions				
320-039	Dual shock absorbers on front			
320-039R	Dual shock absorbers on rear			
Wheels				
360-077	500 x 8 solid soft rubber wheels			

The list above shows the most popular options for this vehicle. More options are available. To learn more about the MX - 360 - Ambulance options, please contact your representative. Options, specifications and standard equipment are subject to change without notice.





Martin Jose Del Castillo S.

President

+52 662 210-7808 #104 mj.delcastillo@mmh.com.mx

Mex Material Handling

Los Mayos 13, Parque Industrial Hermosillo (Sonora) 83299 Mexico

www.motrec.com