

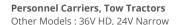
VEHICLE OVERVIEW

MARTIN JOSE DEL CASTILLO S. FEBRUARY 23, 2019



Strength & agility on 4 wheels.

Built on our popular MP-250 base, the more powerful MT-290 is equal parts modern workhorse and mobile workshop. Its efficient AC motor offers impressive acceleration, even when towing loads of 16,000 lbs. Its all-steel construction and four-wheel vibration dampening design ensure a smooth and stable ride even on bumpy surfaces. This agile, round-the-clock tow tractor effortlessly maneuvers through challenging areas, including doorways. A multi-purpose tugger boasting a long-lasting industrial battery with easy under-the-seat access.



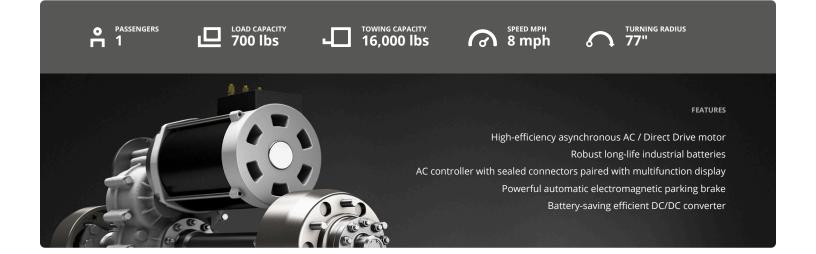




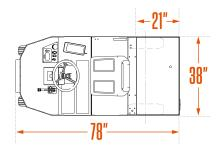


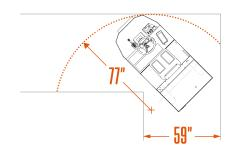












Dimensions

VEHICLE

Height	45"	1,143 mm
Length	78"	1,981 mm
Width	38"	965 mm
Wheel Base	51"	1,295 mm
Ground Clearance	n/a	n/a
DECK		
Height	25"	635 mm
Width	38"	965 mm
Length	21"	533 mm
UNIT WEIGHT		
With Batteries	n/a	n/a
Without Batteries	n/a	n/a
BATTERIES		
Height	17,5	17,5
Length	16"	406 mm

35,2

n/a

n/a

35,2

n/a

n/a

Performances

VEHICLE

Width

Weight - Min

Weight - Max

Passengers	1	
· ·	•	210 1
Load Capacity	700 lbs	318 kg
Tow Capacity	16,000 lbs	7,257 kg
Drawbar Pull - Normal	n/a	n/a
Drawbar Pull - Ultimate	n/a	n/a
Speed MPH	8 mph	13 km/h
Turning Radius	77"	1,956 mm

Vehicle shown may have optional accessories and is provided for illustrative purposes only.

Specifications and standard equipment are subject to change without notice.

Specifications

POWERTRAIN

Motor	Brushless AC motor, 9 HP Intermittent, 15 HP Max
Controller	AC Electronic speed controller
Drive Axle	Helical gear differential
Brakes	Rear hydraulic drum brakes, regenerative braking
Wheels	4.8x8 LRC pneumatic tires
Transmission	Direct drive
Suspension	Dual leaf springs on rear
Starter	n/a
Clutch	n/a
Engine	n/a
ENERGY	
	48 Volt
Voltage	48 Volt No battery included
Voltage Battery	
Voltage Battery Charger Alternator	No battery included
Voltage Battery Charger	No battery included No charger included
Voltage Battery Charger Alternator	No battery included No charger included n/a
Voltage Battery Charger Alternator Fuel	No battery included No charger included n/a
Voltage Battery Charger Alternator Fuel	No battery included No charger included n/a n/a

OPERATOR COMPARTMENT

Steering	Automotive steering wheel
Seats	Bucket seat on slide adjusters
Indicators	Multifunction display including
	speedometer, battery state of charge, hour
	meter, odometer and fault warnings.
	Password-protected parameters and
	monitoring capability.
Safety	Reverse alarm, deadman seat switch, horn
Accessories	48V/12V converter for 12-volt accessories, bolt-on bumpers and rear wheel guards

Standards

Conforms to requirements for type E, UL 583, ANSI B56.9





POPULAR OPTIONS

With unlimited configurations, we make customization quick, easy and affordable.

Cabs & Top Covers

290-CAB02 Steel cab and doors, wiper, rearview mirror

Driver Area Options

360-ABC019 Cup holder

Hitches

448-056 Clevis type hitch with safety spring
280-RELEASE01 Hand release lever for clevis hitch

Lights

240-024K Headlights on key switch

Safety Features

360-023 Motion beeper

240-025 Pole mounted strobe light, amber

Wheels

260-075 Flat prevention tire treatment
260-WHEELS06 Solid softy rubber wheels

The list above shows the most popular options for this vehicle. More options are available. To learn more about the MT - 290 - 48V options, please contact your representative. Options, specifications and standard equipment are subject to change without notice.



MOTREC

Martin Jose Del Castillo S.

President

+52 662 210-7808 #104 mj.delcastillo@mmh.com.mx Mex Material Handling Los Mayos 13, Parque Industrial Hermosillo (Sonora) 83299

Mexico

www.motrec.com