



MARTIN JOSE DEL CASTILLO S. FEBRUARY 23, 2019



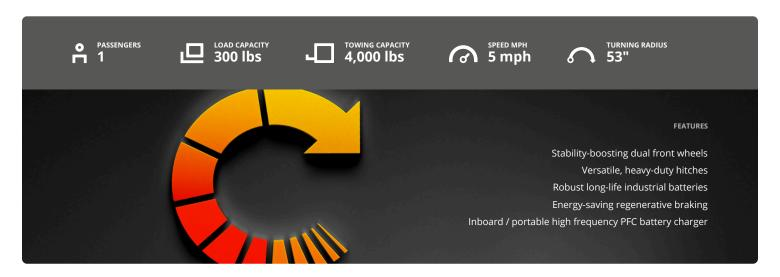
Nimble, narrow and nearly indestructible.

Just 30" wide, this stand-up will take you and your loads just about anywhere, even through narrow doorways. The ideal tow tractor for casinos, textile plants and other tight spaces requiring stop-and-go operations. Its impressive towing/picking abilities also make it a good stock chaser alternative. Large dual front wheels ensure a smooth and stable ride; self-adjusting large drum brakes allow for safe and sudden stopping. Ergonomic light touch controls, padded backrest and 360° visibility.

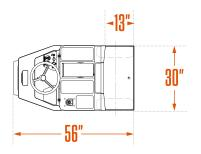


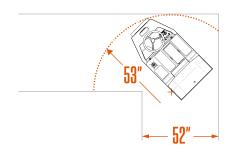
Tow Tractors, Personnel Carriers

Other Models:









Dimensions

Height	50"	1,270 mm
Length	56"	1,422 mm
Width	30"	762 mm
Wheel Base	36"	914 mm
Ground Clearance	n/a	n/a
DECK		
Height	35"	889 mm
Width	30"	762 mm
Length	13"	330 mm
UNIT WEIGHT		
With Batteries	n/a	n/a
Without Batteries	n/a	n/a
BATTERIES		
Height	n/a	n/a
Length	n/a	n/a
Width	n/a	n/a
Weight - Min	n/a	n/a
WCIBITC WITH	II/a	11/4

Performances

VEHICLE

Passengers	1	
Load Capacity	300 lbs	136 kg
Tow Capacity	4,000 lbs	1,814 kg
Drawbar Pull - Normal	n/a	n/a
Drawbar Pull - Ultimate	n/a	n/a
Speed MPH	5 mph	8 km/h
Turning Radius	53"	1,346 mm

Vehicle shown may have optional accessories and is provided for illustrative purposes only.

Specifications and standard equipment are subject to change without notice.

Specifications

Motor	6 hp shunt motor
Controller	SEPEX Electronic speed controller, Single right-hand side foot treadle for speed and brake control
Drive Axle	Helical gear differential
Brakes	Self-adjusting H.D. drum brakes, regenerative braking
Wheels	4.8x8 LRB pneumatic tires
Transmission	Direct drive
Suspension	Dual front wheels to ensure the stability
Starter	n/a
Clutch	n/a
Engine	n/a
ENERGY	
Voltage	24 Volt
Battery	Four 6V-220AH batteries
Charger	High-Frequency Charger, improves battery performance, prevents current surge, 50/ 60HZ, 110/220VAC
Alternator	n/a
Fuel	n/a
CHASSIS	
	14-G diamond-plate steel body, tubular
Body	frame
Body Color	·

OPERATOR COMPARTMENT

Steering	Automotive Steering Wheel
Seats	Padded backrest
Indicators	Battery status indicator
Safety	Reverse alarm, Deadman foot switch, Horn
Accessories	n/a

Standards

n/a

POPULAR OPTIONS

With unlimited configurations, we make customization quick, easy and affordable.

Driver	Area	Options
--------	------	---------

240-020	Digital battery gauge with hour meter
Hitches	
260-056	Clevis type hitch with safety spring
Lights	
262-024	Headlight and tail/brake light
240-024K	Headlights on key switch
Safety Features	
236D-025	Pole mounted strobe light, amber
Wheels	
260-073	4.8x8 solid softy on split rims

The list above shows the most popular options for this vehicle. More options are available. To learn more about the MT - 160 - 24V options, please contact your representative. Options, specifications and standard equipment are subject to change without notice.





Martin Jose Del Castillo S.

President

+52 662 210-7808 #104 mj.delcastillo@mmh.com.mx **Mex Material Handling**

Mexico

Los Mayos 13, Parque Industrial Hermosillo (Sonora) 83299

www.motrec.com