

#### VEHICLE OVERVIEW

MARTIN JOSE DEL CASTILLO S. FEBRUARY 25, 2019



# The best way to move up to 36 passengers.

This fully customizable vehicle is designed for moving large groups quickly, safely and comfortably. It can efficiently pull two tram trailers in all sorts of conditions and climb hills with ease. Its well-balanced design and short turning radius ensure superior maneuverability with responsive steering and braking. Its light-touch accelerator means a smoother ride, while its industrial batteries and cell equalization converter mean more trips per charge. Available in unlimited configurations, including forward-facing or back-to-back seating. Optional wheelchair ramp.



Other Models: 8 passengers, 6 passengers, 10 passengers, 11 passengers

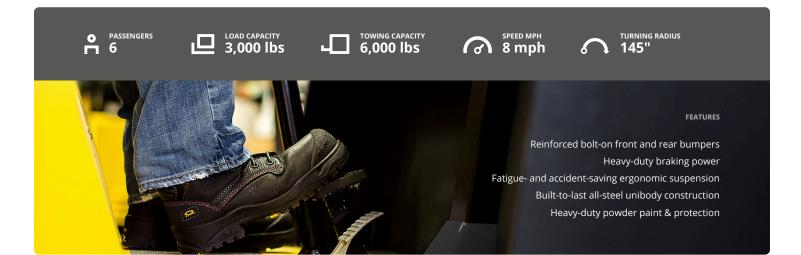


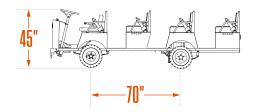




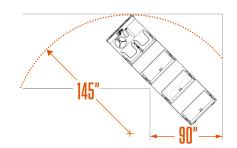












#### **Dimensions**

n/a	n/a
n/a	n/a
n/a	n/a
n/a	n/a
n/a	n/a
1,650 lbs	748 kg
n/a	n/a
n/a	n/a
n/a	n/a
n/a n/a	n/a n/a
	n/a n/a n/a n/a n/a n/a n/a

#### **Performances**

#### VEHICLE

Passengers	6	
Load Capacity	3,000 lbs	1,361 kg
Tow Capacity	6,000 lbs	2,722 kg
Drawbar Pull - Normal	n/a	n/a
Drawbar Pull - Ultimate	n/a	n/a
Speed MPH	8 mph	13 km/h
Turning Radius	145"	3,683 mm

Vehicle shown may have optional accessories and is provided for illustrative purposes only.

### **Specifications**

#### POWERTRAIN

Motor	15 hp shunt motor
Controller	Electronic speed controller
Drive Axle	Differential with automotive ring gear
Brakes	4 wheels 11", regenerative braking
Wheels	5.7x8 LRC pneumatic tires
Transmission	Goodyear Eagle Synchronous drive
Suspension	Dual leaf springs on front and rear
Starter	n/a
Clutch	n/a
Engine	n/a
ENERGY	
\/-  t	I

ENERGY	
Voltage	n/a
Battery	Eight 6V-244AH batteries
Charger	High-Frequency Charger, improves battery performance, prevents current surge, 50/60HZ, 110/220VAC
Alternator	n/a
Fuel	n/a
CHASSIS	
Body	14-G diamond-plate steel body, tubular frame

Security orange or federal yellow LED dual headlights & tail/brake lights

# Lights OPERATOR COMPARTMENT

Color

Steering	Automotive steering wheel
Seats	Two bucket seats on slide adjusters, plus 3 bench type and wheel chair access ramp
Indicators	Battery status indicator
Safety	Deadman seat switch, reverse alarm, seat belts
Accessories	Horn, Bolt-on Front Bumper, DC/DC converter to equalize battery cells

#### Standards

n/a

Specifications and standard equipment are subject to change without notice.

## **POPULAR OPTIONS**

With unlimited configurations, we make customization quick, easy and affordable.

360-031	Front hydraulic disc brakes	
<b>Driver Area Options</b>		
480-020	Digital battery gauge with hour meter (included with AC package when applicable)	
Hitches		
360-086	Clevis type hitch with safety spring	
Lights		
360-024	Turn signals with 4-way flashers	
Safety Features		
360-026	Pole mounted strobe light	
Wheels		
360-077	500 x 8 solid soft rubber wheels	

The list above shows the most popular options for this vehicle. More options are available. To learn more about the MP - 500 - Wheelchair options, please contact your representative. Options, specifications and standard equipment are subject to change without notice.





Martin Jose Del Castillo S.

President

+52 662 210-7808 #104 mj.delcastillo@mmh.com.mx **Mex Material Handling** Los Mayos 13, Parque Industrial

Hermosillo (Sonora) 83299

Mexico

www.motrec.com